
When Your Llama Needs a Haircut

Llamas, with their luxurious fleece and captivating personalities, are beloved companions for many. As their guardians, it's our responsibility to ensure their well-being, including maintaining their fleece. Just like us humans, llamas require regular haircuts to keep their fleece healthy, tangle-free, and looking its best.



When Your Llama Needs a Haircut (When Your...)

by Susanna Leonard Hill

 \bigstar \bigstar \bigstar 4.7 out of 5

Language : English
Paperback : 117 pages
Item Weight: 6.4 ounces

Dimensions: 5.98 x 0.27 x 9.02 inches

File size : 2747 KB Print length : 26 pages



The Benefits of Regular Grooming

- Promotes healthy fleece growth: Regular brushing and combing removes dirt, debris, and loose fibers, allowing new hair to grow in strong and healthy.
- Prevents mats and tangles: Llamas have a tendency to develop mats and tangles, especially if their fleece is not brushed regularly.
 These mats can become painful and uncomfortable for the llama, and they can also harbor parasites and bacteria.

- Improves the appearance of the fleece: A well-groomed llama has a lustrous and healthy-looking fleece that is free of tangles and dirt. This not only makes the llama look more attractive, but it can also increase its value if you are planning to sell its fiber.
- Strengthens the bond between you and your llama: Grooming is an excellent way to bond with your llama and build trust. It also gives you an opportunity to check for any health problems or injuries.

Basic Grooming Techniques

Before you attempt to give your llama a haircut, it's important to master some basic grooming techniques. These techniques will help you remove loose hair and prepare the fleece for shearing.

- Brushing: Start by brushing the llama's fleece with a soft brush to remove loose hair, dirt, and debris. Use gentle strokes and be careful not to brush against the grain of the fleece.
- 2. **Combing:** Once the llama's fleece has been brushed, use a comb to remove any tangles. Start at the ends of the hair and work your way up to the roots. If you encounter a mat or tangle, be patient and gently work it out with your fingers or a detangling spray.
- 3. **Bathing:** Llamas do not require frequent baths, but they can occasionally benefit from a good washing. Use a mild shampoo and warm water, and be sure to rinse the fleece thoroughly. After bathing, towel dry the llama and brush its fleece until it is completely dry.

Advanced Shearing Tips

Once you have mastered the basics of grooming, you can progress to giving your llama a haircut. This is a more advanced task, and it's important to have the proper tools and training before you attempt it.

- Shearing equipment: You will need a pair of sharp shearing scissors, a comb, and a spray bottle filled with water. If you are not confident in your ability to shear the llama yourself, you can hire a professional shearer.
- Preparing the Ilama: Before you begin shearing, make sure the Ilama is clean and dry. You should also restrain the Ilama securely using a halter or hobbles.
- Shearing technique: Start by shearing the llama's belly and legs.
 Once these areas are done, you can move on to the back and neck.
 Always shear against the grain of the fleece, and be careful not to cut the skin.
- **Finishing touches:** Once you have finished shearing the llama, brush its fleece to remove any loose hair. You can also apply a leave-in conditioner to keep the fleece soft and shiny.

When to Get a Haircut


The frequency of your llama's haircuts will depend on the length of its fleece and the climate in which you live. However, most llamas require a haircut at least once a year, and some may need more frequent trims.

If you are unsure when your llama needs a haircut, look for the following signs:

The fleece is becoming matted or tangled.

- The fleece is starting to shed excessively.
- The fleece is becoming discolored or dull.
- The llama is showing signs of discomfort or irritation.

Giving your llama a haircut is an important part of its overall care and well-being. By following these tips, you can ensure that your llama has a healthy, shiny, and tangle-free fleece. And who knows, you may even enjoy the experience!



When Your Llama Needs a Haircut (When Your...)

by Susanna Leonard Hill

Language : English
Paperback : 117 pages
Item Weight: 6.4 ounces

Dimensions: 5.98 x 0.27 x 9.02 inches


File size : 2747 KB Print length : 26 pages





Steamy Reverse Harem with MFM Threesome: Our Fae Queen

By [Author Name] Genre: Paranormal Romance, Reverse Harem, MFM Threesome Length: [Book Length] pages Release Date: [Release...



The Ultimate Guide to Energetic Materials: Detonation and Combustion

Energetic materials are a fascinating and complex class of substances that have the ability to release enormous amounts of energy in a short period of time. This makes them...